ADF400L

ADF400L Series multi user electric energy meter

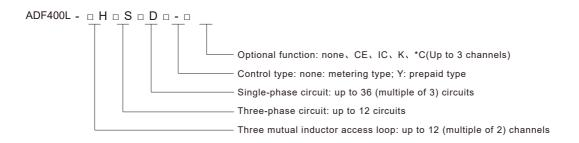
General

The ADF400L series multi-user electric energy meter can achieve up to 12 three-phase or 36 single-phase direct access measurement or 12 three-phase mutual inductor access measurement, a hybrid of direct access and mutual inductor access through module combination measurement method. This series of electric energy meters are popular among communities, schools, enterprises, etc. due to their high accuracy, centralized installation, centralized management, high installation flexibility, and non-interference.



Product Specifications

Model Description

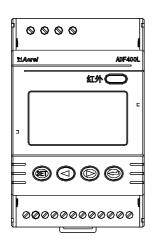


Note: 1. The product consists of main module, direct access module and transformer access module;

2. The product leaves the factory according to the module combination method;

3. The maximum combination of products can achieve 12 three-phase measurements (3 single-phase can be converted into 1 three-phase loop);


Product Module Description



Main module

- 1. Three-phase 3*220/380V power supply to provide working power for
- the back-end measurement module;
- 2. Man-machine interface: LCD and button programming;
- 3. Infrared communication;
- 4、 RF card swiping (IC function);
- 5、2 RS485 network communication (*C function);
- 6. RS485 communication for No. 3 extended wireless module (RJ45 connection mode);
- 7. Up to 2DI/2DO (K function);
- 8. Up to 1 Ethernet communication (CE function);





0000

Manu

000

00000000000

00000000000

0000

ADF400L



1. It can realize one-way three-phase 3*10 (80) measurement or

three-way single-phase 10 (80) A measurement;

2, 1 active energy pulse output;

 $3\,{\mathsharphi}$ Three-phase working status, pulse and communication status LED indication;

Transformer access measurement module

- 1_{1} Two-way three-phase $3^{*}1$ (6) A measurement can be realized;
- 2、2 active energy pulse output;

3、2 three-phase working status, pulse and communication status LED indication;

4、 Up to 4DI/4DO function (K function);

Product Functions

Prepaid

Function	Function description		
Energy metering	Total active energy, forward and reverse active energy, multi-rate active energy measurement		
Electricity measurement	U. I		
	P、Q、S、PF、F		
LCD display	8-digit segment LCD display, backlight display		
Button programming	Key programmable communication, number of loops, single three-phase mode, external control mode and other parameters		
Pulse output	Active pulse output		
Multiple rate	Support 4 time zones, 2 time slots, 14 daily time slots, 4 rates		
	Date, time, day of the week		
Main module	Infrared communication		
Communication	Up to 3 channels of communication: RS485 interface, Also support Modbus		
	Cost control (including forward active power and reverse active power)		
Prepaid agreement	Time control		
(remote, radio frequency card)	Negative control (malignant load identification)		
	Strong control		
Recharge record	20 Article		



ADF400L

Metering type

Function	Function description		
Display method	LCD (Field)		
Energy metering	Active energy metering (Forward and reverse), Reactive power measurement (Forward and reverse)		
Electricity measurement	Voltage, current (zero sequence current), power factor, frequency, active power, reactive power, apparent power		
Harmonic function	Total harmonic content, sub-harmonic content (2 \sim 31 times)		
Three-phase unbalance	Voltage and current unbalance		
DI/DO	Main module 2DI2DO		
	Transformer access to the slave module 2DI4DO (direct access to the slave module without)		
LED Instructions	Pulse light indication		
Communication	Infrared communication		
	RS485 interface (main module) supports MODBUS		
Historical power	Historical Electricity in Last December		

Technical Parameter

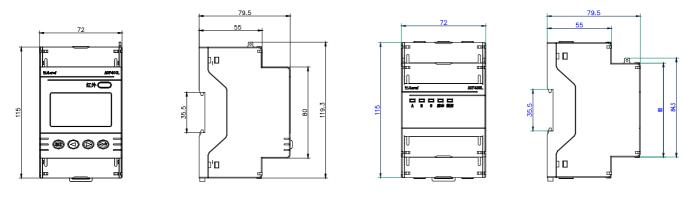
Technical Parameter	Model	ADF400L-□H□S□D(Y)- □	
Auxiliary power	Voltage	Three-phase 3*220V/380V power supply (for single-phase power supply, short-circuit terminals 1, 2, and 3 on the instrument)	
	Power consumption	<10W	
Voltage input	Rated voltage	3×220/380V、3×57.7/100V、	
	Reference frequency	50Hz	
Current input	Input Current	3×1(6)A(Instrument transformer access), 3*10 (80) (direct access)	
	Starting current	1‰Ib	
Measuring performance –	Measurement accuracy	0.5s level	
	Clock accuracy	≤0.5s/d	
Pulse	Pulse output	Each three-phase metering module has 1 active energy pulse	
	Pulse Width	80ms±20ms	
	Pulse constant	3×1(6)A specification 6400 imp/kWh	
		3×10(80)A specification 400 imp/kWh	
Switch -	Main module	Main module 2DI+2DO, Among them, DI is dry contact input	
	Slave module	Transformer access slave module 4DI+4DO, Among them, DI is 220V wet contact input	
Communication	Infrared interface	Infrared communication	
	RS485 interface	MODBUS-RTU	
	Ethernet interface	Modbus-TCP、TCP/IP	
Surroundings		Operating temperature: -20 ℃ ~+60 ℃ ,	
	Temperature	storage temperature: -30 ℃~+70 ℃	
	Humidity	≤95%RH, No condensation, no corrosive gas place	
	Altitude	≤2000m	

ADF400L

Outline and installation dimensions (unit: mm)

The electric energy meter should be installed in a ventilated and dry place indoors, using 35mm standard guide rail installation.

Dimensions



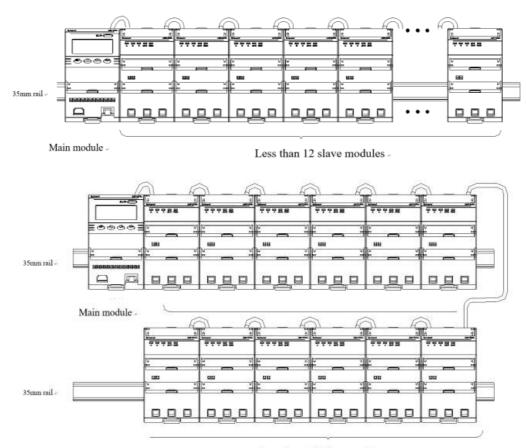
Main module size

Slave module (direct access or transformer access module) size

Module combination installation method

The connection method between the master module and the slave module is connected by a network cable, and the connection network cable needs to use the meter's own network cable;

◆ The slave modules are directly connected to the module:



Less than 12 slave modules -

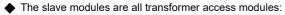


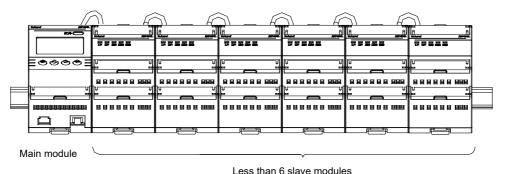
ADF400L

Note:

1. When the module is installed in multiple rows, refer to the connection method of double row installation in 5.2.1;

2 When there are three-phase and single-phase applications in the module at the same time, the order of arrangement is, main module three-phase direct access module single-phase direct access module;

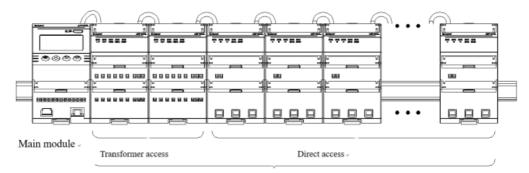




Note:

Refer to the connection method of double-row installation in 5.2.1 when the module is installed in multiple rows;

◆ The slave module is a mixed connection of the secondary access measurement module and the direct access measurement module:



Less than 12 slave modules -

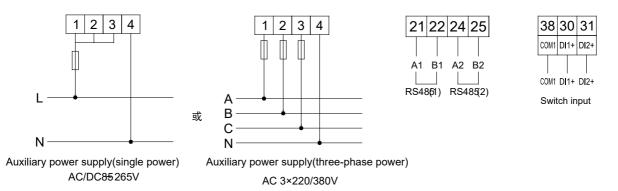
Note:

1. When the module is installed in multiple rows, please refer to 5.2.1 for the connection method of double row installation.;

2. When there are three-phase and single-phase applications in the direct module at the same time, the order of arrangement is: main module mutual inductor access module three-phase direct access module single-phase direct access module

Wiring and installation

Main module



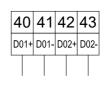


ADF400L

RS485

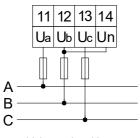




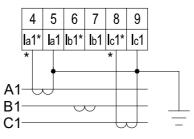


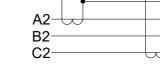
D01+ D01- D02+ D02-

Transformer access module



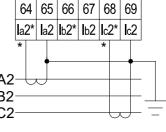
Voltage signal input



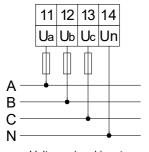


The first current input

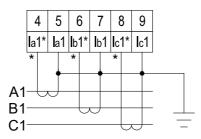
Three-phase three-wire



The second current signal input

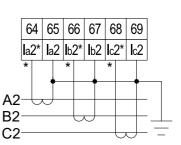


Voltage signal input



The first current input

Three-phase four-wire



The second current signal input





Energy pulse output



COM3 D01+ D02+

The first relay output



COM4 D03+ D04+

The second relay output



DI1+ DI1- DI2+ DI2-

The third relay output



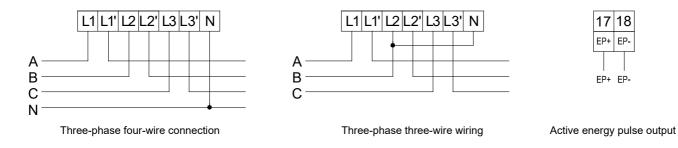


Modbus Communication port (with power supply)

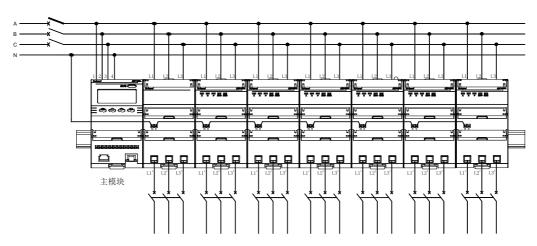


ADF400L

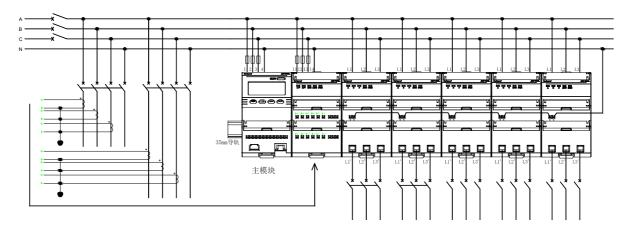
Direct access to the module



Wiring diagram



36-channel single item direct access diagram



2 channels of transformer access + 2 channels of three items direct access + 6 channels of single item direct input

Button programming

Under any display item in the measurement display menu, press (SET) display "0000", Prompt to enter the password (password default 0001) and then press (I), If the password is entered incorrectly, it will return to the initial interface; if the password is entered correctly, you can set the parameters. After setting, press (SET) enter "SAVE" interface, Press (I) appear "YES", "NO" Options, "YES" Press down (I) Then save and exit, when "NO" Press (I) Then exit without saving. The programming menu list is as follows:

ADF400L

First level menu	Second level menu	Meaning	Range
Rødr I	/	Mailing address settings 1	1、37、73、109 (Add sequentially 36)
PUNK I	/	Baud rate selection 1	9600、4800、2400、1200
Addr 2	/	Mailing address settings 2	1、37、73、109 (Add sequentially 36)
26084	/	Baud rate selection 2	9600、4800、2400、1200
LodE	/	Password setting	0-9999
ble, ñE	/	Backlight setting	0-999
FEEn	/	Strong control enable	0: Disable; 1: Enable; 2: invalid
FESER	/	Strong control state	0: disconnect; 1: closure; 2: invalid
หครากการ	/	Number of transformer access circuits	0、2、4、6、8、10、12
รคมกั	/	Number of three-phase circuits	0-12
ป่าหายก	/	Number of single-phase circuits	0-36
do	/	Relay settings	L: Level output; P: Pulse output
LinE	/	Line selection	3P4L: Three-phase four-wire; 3P3L: Three-phase three-wire
	βĿ	Voltage transformation ratio setting	1-9999
_	[2]	Current ratio setting 1	1-9999
	<u>C</u> EC	Current ratio setting 2	1-9999
_	<u>[k]</u>	Current ratio setting 3	1-9999
_	EE4	Current ratio setting 4	1-9999
_	[£5	Current ratio setting 5	1-9999
PEEE	[է6	Current ratio setting 6	1-9999
	[[]	Current ratio setting 7	1-9999
	[68	Current ratio setting 8	1-9999
	[2]	Current ratio setting 9	1-9999
	CF 10	Current ratio setting 10	1-9999
	[F	Current ratio setting 11	1-9999
	CF 15	Current ratio setting 12	1-9999
JPASS	/	Debug function settings	0-9999(6606: Slave address rearrangement)
	SUFE B	Gateway IP address1,2	
	38FE ¹ 65	Gateway IP address 3, 4	
	782F 1	Subnet mask1,2	
CESEE	78585	Subnet mask 3, 4	
	, <u>P</u> (Local IP address1,2	
_	, 82	Local IP address 3,4	
	Port	Port	
EnEryPt	/	Encryption switch settings	on: encryption on, oFF: encryption off
UEr	/	Software number and version number	